GRIFFCO

Griffco Valve Inc.

6010 N. Bailey Ave. Suite. 1B Amherst, NY 14226 PH: 716 835-0891 FAX: 716 835-0893

M-SERIES PRESSURE RELIEF VALVES

Features:

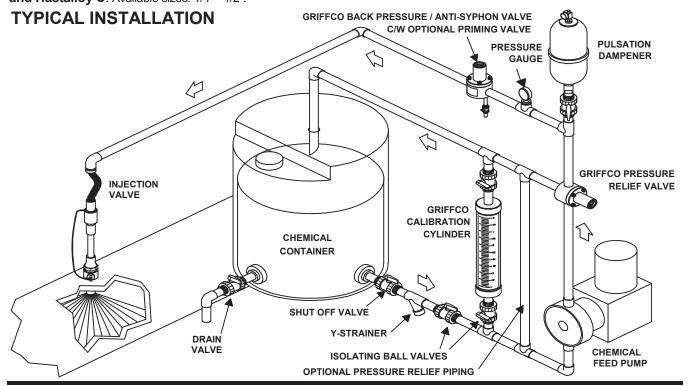
- NEW Molded Noryl Top
- High Reliability / Low Cost
- **■** Compact Size for OEM Applications
- Adjustable Pressure Settings
- Optional 350 PSI Rated Valve
- 3 Port, 2 Port, & 90° Configuration
- Robust, Machined Body Construction
- Multiple Diaphragm Materials
- Wide Range of Valve Body Materials

Operation:

Griffco diaphragm pressure relief valves operate when the pressure in the chemical system exceeds the preset pressure of the valve. The diaphragm is held against the valve seat by an internal spring. When the preset pressure is exceeded the diaphragm is forced up and the chemical flows out the relief port, back to the chemical tank or to the suction side of the pump. The valves are pre-set at 50 psi, however they are field adjustable from 10 - 150 psi, via the adjustment screw. The relief valve should be set approximately 15 psi higher than the system pressure. Installation should be made as close to the pump as possible, without any valves or accessories between the relief valve and the pump. Consult your pump manufacturer for his recommendations.



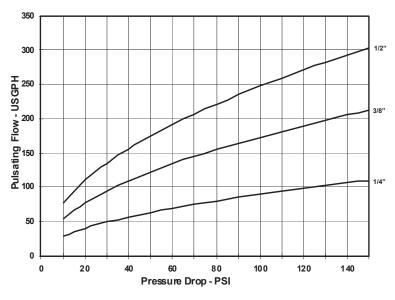
Griffco M-Series diaphragm pressure relief valves are designed to protect chemical feed systems from over pressure damage caused by defective equipment or a blockage in the chemical feed line. Robust construction ensures reliability in the rigorous service of municipal and industrial applications. Wetted materials include: **PVC, CPVC, PP, PVDF, PTFE, Halar, 316 SS, A20 and Hastalloy C.** Available sizes: 1/4" - 1/2".



Technical Data:

Sizes: Model PRM		1/4", 3/8", 1/2"				
Connections:			NPT and Socket Standard 10 - 150 psi, Optional: 0 - 50 psi, 10 - 250 psi, 50 - 350 psi Shipping Weight: lbs			
Pressure Adjustment						
Flow Rates @ 150 psi						
Size	Pulsating	Continuous	Plastic	Metal / Plastic Top	Metal / Metal Top	
1/4" 3/8" 1/2"	100 USgph 200 USgph 300 USgph	5 USgpm 10 USgpm 15 USgpm	1.0 1.0 1.0	2.5 2.5 3.0	3.0 3.0 3.5	
Max Temperature: (°F)			PVC: 140°; CPVC & PP: 195°; PTFE & PVDF & Metal: 300°, (Peak 390°)			
Max Operating Pressure @ 70°F: (psi)			Plastic/Noryl: 375 psi, Metal /Metal: 2000 psi			
Materials of Co	onstruction:					
Diaphragm			PTFE / EPDM, Optional: Viton, Hypalon, Nitrile, PTFE / Viton			
Valve Top			Standard: Noryl Optional: 316 SS			
Valve Body			PVC, CPVC, PP, PTFE, F	PVDF, 316 SS, A 20, Hast. C, C	Others on Request	

Performance Curves:



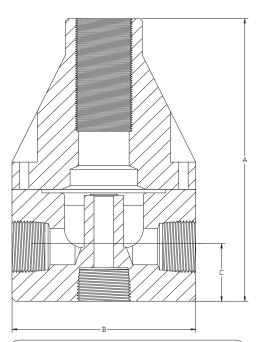
Product Codes for Ordering:

PRM [1 2	□ □ 3 4	
1 = Size 025 - 1/4" 038 - 3/8" 050 - 1/2"	2 = Material P - PVC CP - CPVC PP - Polypro T - PTFE K - PVDF H - Halar S - 316 SS A - Alloy 20 C - Hastalloy C	3 = Spring Opt 4 = Options 1 - 0 - 50 psi V - Viton Diaphragm 2 - 10 - 250 psi S - Socket Connection F - Flange Connection U - Union Connection B - BSP Connections OSS - 316 SS Top MSS - 50 - 350 psi AR - Priming Valve 90 - 90° Configuration	

Note: For Optional 2-Port pressure relief valve put "2" after PRM

Note: Option MSS is only for use on 316SS, A20, & Hast C Valves.

Dimensions:



DIMENSIONS: PRM-SERIES							
All Materials							
Size	A (in)	B (in)	C (in)				
1/4"	3.550	2.350	0.750				
3/8"	3.550	2.350	0.750				
1/2"	4.250	2.350	1.080				
			/				